

Daytona

All-round performance.
All-round confidence.





All-round performance. All-round confidence.

Daytona balances style, efficiency and practicality to deliver a luminaire capable of maximising performance while providing outstanding service life to support the circular economy.

With its replaceable light modules, advanced control options and superior light quality, Daytona allows you to specify a high performing, future-proofed product with complete confidence.

Key advantages

- Future-proofed lighting solution with replaceable light engines to facilitate future upgrades
- Outstanding service life (100,000 hrs L90 B10) to support the circular economy
- Toolless entry for easy luminaire maintenance, saving time and lowering costs
- 2700K, 3000K and 4000K CCT options for high performance, up to 193lm/W
- Tunable White technology improves visual comfort whilst minimising the impact to wildlife
- Supports a range of NEMA and Zhaga connectivity and control options via top and/or bottom sockets
- DarkSky Approved with 0% ULOR plus optional light shields for additional light management

Applications



loads



Housing developments



Car parks



Footpaths



Cycle routes



DarkSky® Approved

DarkSky is a globally recognised authority on light pollution, offering third-party certification through its DarkSky Approved program for lighting products that don't pollute the night sky.

The DarkSky Approved seal shows that it Daytona has passed certification by the DarkSky technical lighting team and has demonstrated that it does not cause light pollution.





Daytona range

Daytona is an intelligent lighting solution that helps specifiers deliver the right light at the right time. Its modern design and advanced features make it ideal for a range of urban applications, including the illumination of roadways and residential streets, pedestrian and cycle paths, and public spaces. Daytona is offered in two sizes with multiple LED configurations and flexible drive currents to deliver tailored performance.



Daytona 450

Lumen Range

1,050 - 14,300 lm

Power Range

6 - 95 W

LED Quantity

8 / 16 / 24 / 32

Mounting Height

4-8m

Typical Applications

Footpaths / Cycleways / Residential / Car Parks



Daytona 500

Lumen Range 6,250 – 25,700 lm

Power Range

34 - 187W

LED Quantity

48 / 64

Mounting Height 8 - 10 m

Typical Applications

Roads / Pedestrian Crossings / Carriageways



Circular by design

Designed with circularity in mind, Daytona is manufactured using recycled materials and constructed with mechanical fixings to limit its environmental impact.



Adaptable lighting

Daytona 450 is offered with Tunable White LED technology and can be specified with a range of autonomous lighting controls to deliver lighting that adapts to the needs of its surroundings.



Futureproofed design

By offering a wide range of connectivity options, including Zhaga sockets, we've ensured Daytona can perform consistently over it's 100,000 hour lifetime, whatever the future may bring.



Targeted illumination

Available with a wide range of Diamond+ Optics and offered with a choice of light shields, Daytona delivers precise illumination to ensure light is only directed where needed.



Easy to upgrade

Daytona featured toolless entry for quick access and replaceable light engines to ensure the luminaire is easy to upgrade and maintain, helping to extend its service life.







A circular solution

To support the industry's ongoing efforts towards circularity, we have built Daytona to last. Constructed for durability, it features interchangeable light engines that can be upgraded as future innovations come to market.

Toolless entry makes maintenance an easier, more desirable option than replacement, lengthening service life, and reducing waste.





0

0 0 0



Daytona has been designed with circularity in mind, using upgradable components and recycled materials



Daytona is highly efficient, delivering increased electrical performance and lower energy consumption



Built to last, Daytona is made from durable materials and features toolless entry for easy maintenance



Daytona has been designed with mechanical fixings for easy disassembly at the end of its service life





Watch our Daytona video to learn how easy it is to replace light engines.



Adaptable light

With Daytona, we aim to give designers the tools they need to tackle the ongoing challenges of balancing the safety of pedestrians and road users with light pollution and the impact on biodiversity.

To support this, our Daytona 450 luminaire is offered with Tunable White technology, providing a flexible, dynamic solution for night-time illumination. By adjusting the luminaire's colour temperature and brightness throughout the night, the innovative system can improve visual comfort, offering a sense of security while also minimising the impact on flora and fauna.

How it works

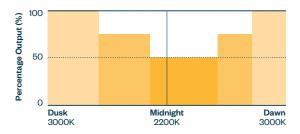
Luminaires include LEDs with two different colour temperatures (e.g. 3000K and 2200K). By adjusting the intensity of the LEDs, a range of colour temperatures can be produced.

DW Windsor can program a range of dimming profiles via Bluetooth depending on your individual project requirements.

Key advantages

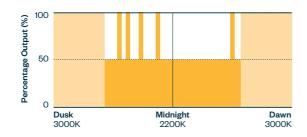
- Dynamic system provides a sense of security whilst improving visual comfort
- Two transition options 3000K 2200K and 4000K - 2700K
- Cooler colour temperatures provide better visibility during peak activity hours
- Warmer colour temperatures and low intensities minimise the impact on wildlife

Example profiles



Pre-set lighting profile

Automatically adjusts colour temperature and intensity throughout the night. Ideal for areas with higher footfall, such as town centres and housing developments.




Dynamic lighting profile

Full intensity during peak hours with PIR activation during quieter periods. Ideal for areas with lower footfall, such as cycle and pedestrian paths or remote car parks.





Design features



Toolless Entry

Flexible Mounting



Connectivity

To support a wide range of connectivity and control options, including a selection of sensors and networking nodes, Daytona can be specified with both NEMA and Zhaga sockets mounted in top and bottom locations.

By offering both standards, Daytona is not limited to a single product ecosystem and can adapt to new technologies as they are developed. This provides added flexibility and the opportunity to add functionality, now or in the future.





NEMA socket (top)

An industry standard socket that provides both an electrical and mechanical connection to support numerous networking nodes and photocells.

Available in 3, 5, 6 and 7-pin configurations





Zhaga socket (top)

An industry standard smart interface for outdoor lighting. The upper socket can accommodate different control devices that conform to the Zhaga Book 18 standard, such as a Bluetooth node





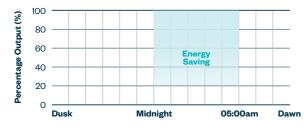
Control options

Lighting control systems offer many benefits, from increased flexibility to helping lower energy consumption. Daytona can be specified with multiple control options to suit the individual needs of your scheme.

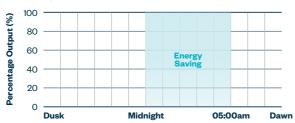
Photocells and part night dimming

For a basic control option, pair Daytona with a miniature photocell for dusk-to-dawn lighting. To trim burning hours, we recommend a 20lux photocell to limit 'on time'. To achieve greater energy savings, without the capital expenditure of a full CMS system, consider dimming your lanterns for part of the night. We can preprogram the driver to any regime for tailored energy savings.

Part Night Dim



Part Night Switch



Sensors

Daytona can accommodate a variety of sensors on the underside of the luminaire. Motion sensors can be used to provide increased energy savings by dimming when no movement is detected.

Alternatively, environmental detectors such as pollution or road temperature sensors can be integrated to report data as part of a Connected Spaces installation.

Bluetooth

Switch, dim and configure luminaires wirelessly for increased convenience and flexibility. Manage luminaires individually or in a group using scenes. Controlled directly from a smart device, no additional controls cabling required.

CMS / Smart City integration

To allow our customers the greatest flexibility, we remain CMS agnostic and have supplied luminaries with all the current CMS and Connected Spaces platforms on the market.

With Daytona, we can fit internal nodes for all major systems minimising the visual impact on the lanterns aesthetic (an external aerial is still required). The following is a small selection of the control technologies we have installed in our lanterns:

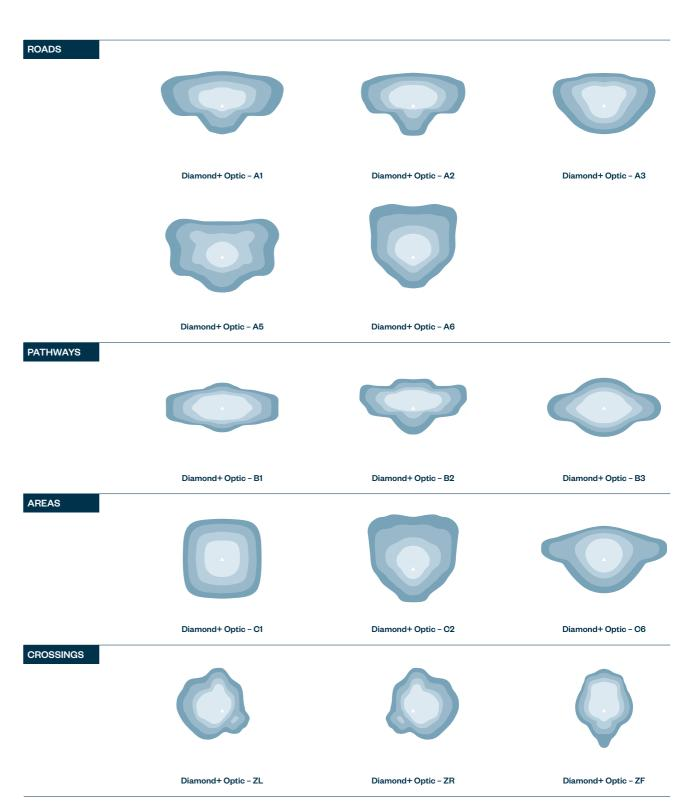






Light distributions

To ensure the most efficient lighting designs, Daytona is offered with our Diamond+ optics. Choose from 14 different distributions to ensure light is only placed where needed.



15 16

Daytona lumen packages and wattages matrix

Model		of Ds	250	300	350	400	450	500	550	600	650	700	750	800	850	900	950	1000	1050
	8	lm	1,044	1,234	1,418	1,596	1,769	1,936	2,097	2,253	2,403	2,547	2,686	2,819	2,947	3,069	3,185	3,297	3,402
	8	w	6	7	8	9	10	12	13	14	15	16	17	19	20	21	22	24	25
	16	lm	2,047	2,420	2,781	3,130	3,469	3,769	4,112	4,417	4,711	4,994	5,266	5,527	2,778	6,017	6,246	6,464	6,671
Doutena 450	10	w	11	13	16	18	20	22	24	27	29	31	34	36	38	41	43	46	48
Daytona 450	24	lm	2,969	3,509	4,032	4,539	5,030	5,504	5,962	6,405	6,831	7,241	7,636	8,015	8,378	8,725	9,057	9,373	9,673
	24	w	17	20	23	27	30	33	37	40	43	47	50	54	57	61	65	68	72
	32	lm	4,416	5,205	5,972	6,718	7,441	8,142	8,821	9,477	10,109	10,719	11,305	11,868	12,406	12,921	13,411	13,876	14,316
	32	w	23	27	31	35	40	44	48	53	57	62	67	71	76	81	85	90	95
D., 4 500	48	lm	6,251	7,374	8,464	9,523	10,549	11,544	12,506	13,435	14,331	15,194	16,025	16,821	17,584	18,313	19,008	19,668	20,294
		w	34	41	47	54	60	67	74	81	87	94	101	109	116	123	130	138	145
Daytona 500	64	lm	7,913	9,334	10,714	12,054	13,353	14,612	15,830	17,006	18,141	19,234	20,284	21,293	22,258	23,181	24,060	24,897	25,689
	04	w	44	53	61	69	78	86	95	104	113	122	131	140	149	159	168	177	187

 $Lumen \ data \ based \ on \ 4000 K \ with \ A2 \ optic \ and \ no \ Light \ Output \ Reduction \ (LOR) \ factor \ applied. Data \ provided \ as \ indication \ of \ performance. Please \ refer \ to \ photometric \ files \ for \ individual \ optic \ results.$

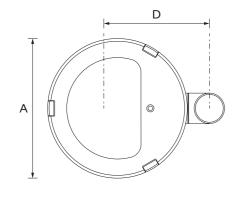
Luminaire dimensions

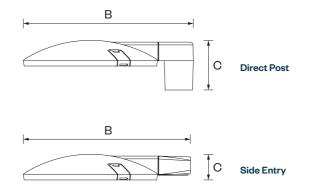
		D	imensio	ons (mr	n)	Weight	Windage		
		Α	В	С	D	(kg)	(m²)		
Deutene 450	DP	480	580	170	350	8.7	0.043		
Daytona 450	SE	480	570	90	350				
Davidana E00	DP	580	700	190	430	13.5	0.065		
Daytona 500	SE	580	685	110	430	13.5	0.065		

CCT details

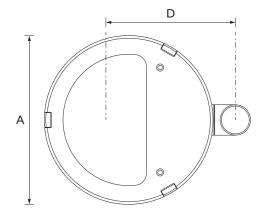
	Light output reduction factor	S/P Ratio
4000K	1.00	1.5
3000K	0.93	1.4
2700K	0.86	1.3

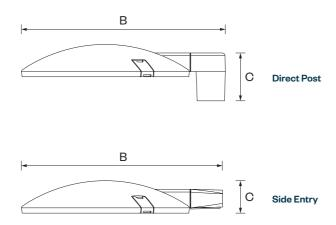
Daytona 450





Daytona 500





Product codes

Family						
Daytona			DAY	DAY		
Size						
450			45			
		500	50	45		
Mounting						
Ø60mm Direct post			D60			
Ø60mm Side entry	S60					
Ø76mm Direct post		D76	D76			
Ø34 - 42mm Side entry		S	1			
ight Engine						
Static White						
8 LED		Τ_	8			
16 LED		-	16	-		
24 LED		-	24	-		
	201 ED Turchie White	-		24		
32 LED	32 LED Tunable White		32	-		
-		48 LED	48	-		
•		64 LED	64			
colour Temperature						
2700K			27			
3000K			30			
4000K			40	30		
	Tunable White (2200K - 3000K)		TW30			
	Tunable White (2700K - 4000K)		TW40			
Prive Current		_				
Drive currents from 250mA to 1050mA in 50mA increments. Insert drive current value (eg 750mA - 750)	(Supplied at full output)	Drive currents from 250mA to 1050mA in 50mA increments. Insert drive current value (eg 750mA - 750)	250 / 300 / 350 400 / 450 / 500 550 / 600 / 650 700 / 750 / 800 850 / 900 / 950 1000 / 1050	750		
ight Distribution						
Roads - Diamond+ A Optic			A1/A2/A3/A5/A6			
Pathways - Diamond+ B Optic			B1/B2/B3	1		
Areas - Diamond+ C Optic			C1/C2/C6	A1		
Crossings - Diamond+ Z Optic			ZL/ZR/ZF	1		
Alazing						
Toughened glass (IKO8) [standard option]			FG			
Polycarbonate (IK10)			RA	FG		
colour Finish			nA.			
			40			
RAL 9005 Black			10	-		
RAL 7046 Mid grey			CF			
RAL 7035 Light grey			29	10		
DB 703 Metallic dark grey			DB			
Other RAL colour [on request]			RAL [specify]			
aint Finish						
Polyester powder coat [standard option]			PP	PP		
Marine-grade coating			MG			
connectivity						
No connectivity or control	No connectivity or control		N			
Miniature photocell 20 lux (1:1) / 35 lux (1:0.5)	Miniature photocell 20 lux (1:1) / 35 lux (1:0.5)		U20 / U35			
NEMA socket - 3-pin / 5-pin / 6-pin / 7-pin	NEMA socket – 3-pin		E/C3/B1/D2	1		
Zhaga socket - 4-pin (top)			Z4	U20		
Zhaga socket – 4-pin (bottom) [can be combined	with top 3/7-pin NEMA or miniature photocell1		Z4A			
Zhaga socket – 4-pin (top and bottom)			Z4B			
control (optional)		1	1			
Bluetooth [can be combined with 3-pin NEMA]	Bluetooth		BLU			
ntegral CMS - Urban Control (AC node with puck			UAC			
ntegral CMS - Urban Control (DC node with puck	UDC	-				
Integral CMS - Telensa (with monopole antenna)			ITE			
Integral CMS - Mayflower (with stub antenna)			IMA			
mergency (optional)			T			
ntegral 3 hour emergency [DALI versions only]			EM	-		
accessories (ordered separately)						
Light shield - one side						
Light shield - two sided				-		

17 18











Features & Benefits

Future-proofed lighting solution with replaceable light engines to support future upgrades as new innovations come to market

Outstanding service life to support the circular economy. Toolless entry for easy luminaire maintenance

Elegant design suitable to a range of urban applications, including high street & road lighting, public realm, paths & walkways, and car parks

Tunable White technology improves visual comfort for road users whilst minimising the impact on wildlife and biodiversity

Compatible with the latest lighting control technologies, supporting a range of NEMA and Zhaga devices via top and/or bottom sockets

Lumen Outputs

8 LED: up to 3,400lm

16 LED: up to 6,700lm

24 LED: up to 9,700lm

32 LED: up to 14,300lm

48 LED: up to 20,300lm

64 LED: up to 25,700m

Tunable White option available (Daytona 450 32 LED only)

Optical Control

Diamond+ A Optic: Roads (A1 / A2 / A3 / A5 / A6)

Diamond+ B Optic: Pathways (B1 / B2 / B3)

Diamond+ C Optic: Areas (C1 / C2 / C6)

Diamond+ Z Optic: Crossings (ZL / ZR / ZF)

Lifetime

100,000 hours L90 B10

Luminaire Efficacy

Up to 193lm/W

Colour Temperature

2700K

3000K

4000K

Tunable White - 3000K - 2200K / 4000K - 2700K

Colour Rendering Index

70Ra

Drive Current

250mA - 1050mA (in 50mA increments)

Mounting

Direct post: Ø60mm

Direct post: Ø76mm

Side entry: Ø60mm

Side entry: Ø34 - 42mm

Control

Switch: On/off through conventional miniature or NEMA photocell

Dim: Factory set pre-programmed dimming profiles

CMS: Compatible with all available CMS systems

Bluetooth: Switch, dim and configure wirelessly

 $Zhaga\ Book\ 18\ compliant\ interface\ for\ connecting\ a\ wide\ array\ of$

sensors or wireless communication modules

urbancontrol® ready with an internal or external CMS node solution - allows for full asset management through the urbanmaster® platform

Colours

RAL 9005 Black

RAL 7046 Mid grey

RAL 7035 Light grey

DB 703 Metallic dark grey

(Other RAL colours available on request)

Materials

Body: High-pressure die-cast aluminium (LM6)

Glazing: Toughened glass (IKO8) / Polycarbonate (IK10)

Seals: Silicone

Finish: Polyester powder coat / Marine grade coating

Accessories

Light shield - one side / Light shield - two sided

Installation & Maintenance

Available pre-wired

Includes SupportTag for easy luminaire maintenance

Surge protection: 8kV

Operational temperature range: -40°C to +40°C

* Class II on request





DW Windsor is part of the Luceco Group

DW Windsor

Pindar Road, Hoddesdon, Hertfordshire, EN11 ODX +44 (0) 1992 474600 | info@dwwindsor.com dwwindsor.com

DW Windsor is a Carbon Neutral company
© 2024 DW Windsor Ltd. All rights reserved.

